

Rulang Primary School

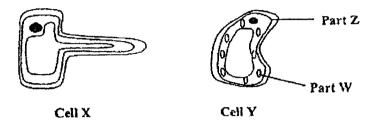
END OF YEAR EXAMINATION SCIENCE 2022

Level: Primary 5 Class: Primary 5 ()	Date: 1 Nov 2022 Parent's
Class: Primary 5 ()	Parent's
	Signature:
BOOKL	ET B
Instructions to pupils:	
l. Do not open this booklet until you a	re told to do so.
 You are required to answer all the que own words / expressions as far as post 	estions in this paper using your sible.
3. All drawings / diagrams must be clear	rly shown and labelled.
4. Marks will be deducted for wrongly	spelt key words.
5. This question booklet consists of cover page.	printed pages, including the

Section B (44 marks)

Write your answers to questions 29 to 40 in this booklet.

29. Jeremy examines two cells, X and Y, and concludes that they are taken from the same plant.

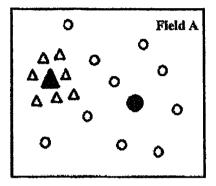


i)	Is Jeremy's conclusion that cells X and Y are taken from the same plant correct? E your answer based on the diagrams above.	xplain [1]
)	Write down the name of part W. What does it contain and how does it help the	plant?
,		[2]
)	How does part Z protect the cell Y from harmful substances outside the cell?	[1]
•		

Total Score on this page:

-

30. Andy studied the positions of two different types of plants, X and Y, in field A as shown below.



Key:

Plant	X	Y
Adult	A	•
Young	Δ	0

(a)(i)	Plant Y would grow more healthily than plant X. Explain why this was so based of	n the
	diagram above.	[2]

The diagrams below show the fruits of plants X and Y.



Fruit P

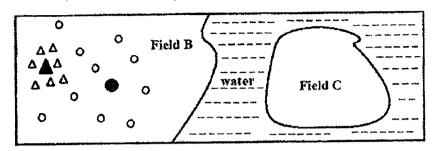


Fruit Q

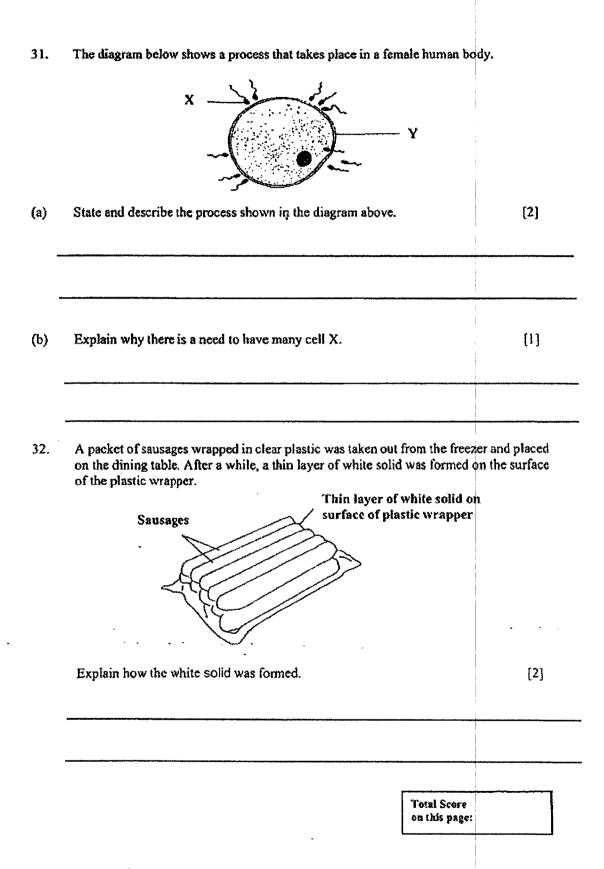
(a)(ii) Which fruit, P or Q, is the fruit of plant X? Explain your answer.

[1]

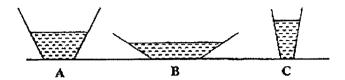
(b) There were two fields, B and C, as shown below. At the beginning, field B had plants and animals, but field C had no plants and no animals.



A few years later, field C started to have plants.



33. Joanna filled three containers, A, B and C, with the same amount of tap water and left them in the same location.



She measured and recorded the amount of water left in each container after one day in the table below.

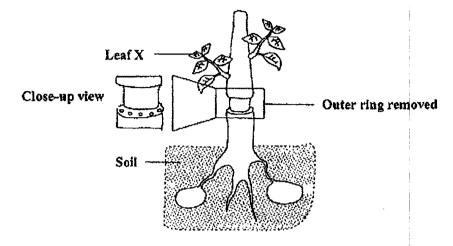
O t-1	Volume of water in the container (cm ³)		
Container	Start of experiment	After one day	
A	60	38	
В	60	20	
С	60	45	

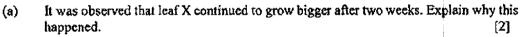
- (a) Based on the results, what can be concluded about the exposed surface area of the water in the container and the rate of evaporation of the water? [1]
- (b) Explain why placing all three containers at the same location would help ensure a fair test. [1]
- (c) Joanna conducted another experiment and filled container A with 60cm³ of hot water. The amount of water left in container A after one day was less than 38cm³. Explain why it was so.

Total Score on this page:

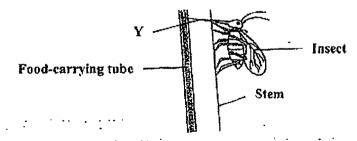
6

34. The diagram below shows the stem of a plant with an outer ring removed.





An insect uses part Y to poke into the food-carrying tube of a stem.



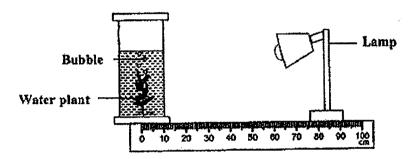
(b) Explain how the roots of the plant could be affected after some time. [2]

Total Score on this page:

7

	plays an important role in humans.	617
Name the three main par	arts that make up the human respiratory system.	[1]
Explain why the breathi	ing rate of a person increases when he / she is running	g. [1]
The respiratory system breathe out. Name the g	works with the circulatory system to remove a gas	when w
-		

36. Plants produce a gas when light is present. Michael set up an experiment, as shown below, to find out if the amount of light affects the amount of gas produced.



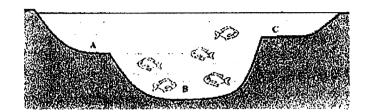
He placed a lamp at various distances and recorded the number of bubbles produced in one minute by the water plant. The results are shown in the table below.

Distance between the lamp and the water plant (cm)	20	40	60	80
Number of bubbles produced in one minute	25	17	8	3

- (a) Based on Michael's results, what is the relationship between the number of bubbles produced and the distance between the lamp and the water plant? [1]
- (b) Michael conducted the experiment in a dark room. Give a reason why this would have made the results more accurate.

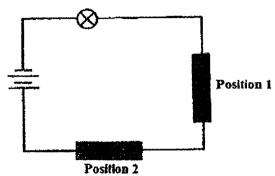
 [I]

(c) Michael found out later that the gas produced by the plant is oxygen when light is present. That gave him an idea of planting water plants in his pond as shown below.



Based on the results of the experiment, Michael decided that he should avoid planting his water plants in the pond at B. Explain Michael's decision so that more fish would survive. [1]

37. Stephen wanted to find out if bars P, Q, R, S and T are electrical conductors. He set up the circuit as shown below.



He placed the bars at positions 1 and 2 and recorded his observations in the table below.

Position 1	Position 2	Did the bulb light up?
P	Q	Yes
R	S	No
P	R	Yes
Q	т	No

(a) Define an electrical conductor.

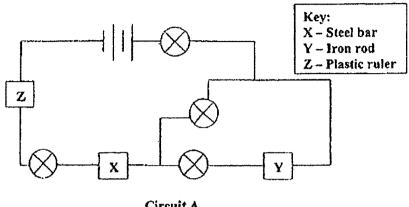
[1]

(b) Complete the table below with P, Q, R, S and T in the correct column.

[2]

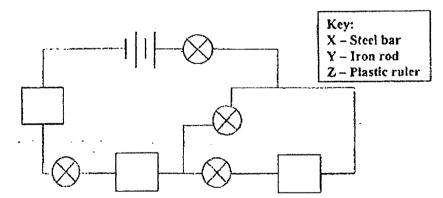
Electrical conductor(s)	Electrical insulator(s)

Stephen set up another circuit A and connected objects X, Y and Z to the circuit as (c) shown below. All the bulbs and batteries were in working condition.



Circuit A

- He observed that none of the bulbs in circuit A lit up. Explain why this was so. [1] (i)
- At which positions in the circuit below should Stephen place objects X, Y and Z so that (ii) the most number of bulbs would be lit up?
 - Write X, Y or Z in each of the boxes provided below. Use each letter once only. [1]



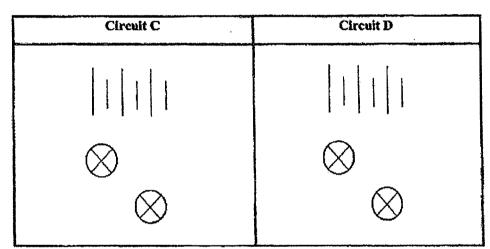
38. Noah conducted an experiment using 2 identical bulbs and 3 batteries. He set up two different circuits, C and D, and arranged the bulbs either in series or parallel. He recorded his results in the table below.

Number of bulbs in circuit	Brightness of each bulb in circuit C (units)	Brightness of each buib in circuit D (units)
2	3 .	6

Next, he conducted another experiment using 3 identical bulbs and 3 batteries. Using the same bulb arrangement in the first experiment, he recorded his results in the table below.

-	Number of bulbs in circuit	Brightness of each bulb in circuit C (units)	Brightness of each bulb in circuit D (units)
1	3	2	6

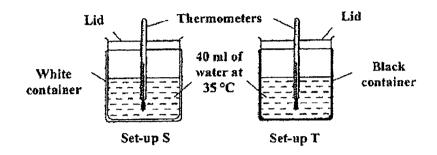
(a) Using 2 bulbs and 3 batteries for each circuit, complete the circuit diagram in each of the boxes below to show how the bulbs in circuits C and D are arranged in the first experiment. [2]



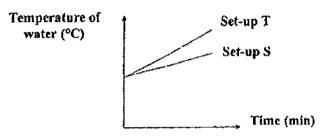
(b)	A bulb is removed from circuit C in the diagram above. What would happen	to the
-	brightness of the other bulb when the wires are connected again?	[1]

(c)	State an advantage of circuit D as compared to circuit C.	[1]
-----	---	-----

39. Insyirah wanted to find out whether the different colours of 2 containers will affect the rate at which water in the containers gains heat. She prepared two set-ups, S and T, as shown below, using 2 containers of different colours and placed them outside under the Sun for two hours.



The results are shown in the graph below.



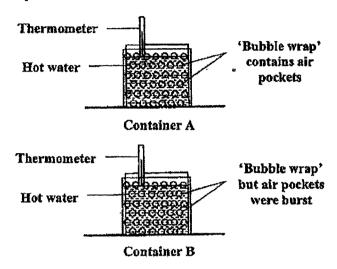
- (a) Based on the graphs above, what could Insyirah conclude about her experiment? [1]
- (b) Insyiral, observed more tiny water droplets forming on the underside of the lid of the black container than the white one after some time.

Based on the graphs above, explain your answer.

[2]

40. Gopal conducted an experiment to investigate how 'bubble wrap' affects the temperature of water. He used two identical containers as shown below.

Container A was covered with "bubble wrap" that contains air pockets while container B was covered with "bubble wrap" but the air pockets were burst and the wrap did not have air in the pockets. Both containers were filled with hot water.



(a) What are the variables that must remain the same for a fair test?

Variables Tick (*) the variables to remain the same

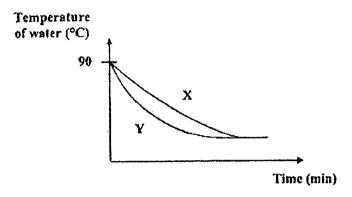
Amount of water

Temperature of water

Size of containers

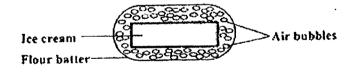
Total Score on this page: [1]

(b)	Gopal recorded the temperature of water in containers A and B over time in the graph
	shown below.



Based on the graph above, explain why line Y represents th	e change of temperature of
water in container B.	[2]

(c) A restaurant prepares fried ice cream to sell as desserts as shown below. A slab of ice cream is covered with flour batter that is whipped to create air bubbles. The ice cream is then fried in hot oil where the batter is cooked.



Explain why the ice cream does not melt easily while it is being fried in hot oil. [2]	٠
	

END OF PAPER

16

SCHOOL :

RULANG PRIMARY SCHOOL

LEVEL :

PRIMARY 5 SCIENCE

SUBJECT: TERM:

2022 SA2

SECTION A

4	2	3	1	4	3	2	4		
Q 21	Q22	Q23	Q24	Q25	Q26	Q27	Q28		1
3	1	3	2	4	3	4	2	4	1
Q 11	Q12	Q13	Q14	Q15	Q16	Q17	Q18	Q19	Q20
3	4	2	3	1	2	4	1	1	3
Q1	Q2	Q3	Q4	Q5	Q6	Q7	Q8	Q9	Q10

SECTION B

Q29)	a) Yes, Jeremy's conclusion is correct. Both cell are plant cell and
-	cell X is a root cell while cell Y is a leaf cell.
	b) Chloroplast. Chloroplast contain chlorophyll which helps to trap
	sunlight and make food for the plant.
	c) Part Z controls the movement in and out of the cell which prevent
	harmful substances from entering the cell.
Q30)	a) i) Plant Y's young are scattered further away, while plant X's
	young are scattered altogether causing them to fight for water and
	sunlight.
	ii) Fruit Q. Fruit Q's dispersing method is by splitting and plant X's
	young are near, thus it is fruit Q.
	b) Plants that disperse by water's seeding must have ended up there
	and plant Y's young must have grown up and the wind dispersed its
	seeds there.

Q31)	a) Fertilisation. Fertilisation happens when a sperm fuses with the
	egg making a fetus.
	b) During the process a lot of cell X would die to increase the
	chances of fertilising the egg there are many cell X.
Q32)	The warmer water vapour from the surrounding corners into contact
	with the cooler surface of the plastic and condenses. The water
	droplets froze.
Q33)	a) The bigger the exposed surface area is the rate of evaporation will
	be faster.
	b) If the temperature increases the rate of evaporation will increase
	to, to prevent that the three container were placed at the same place.
	c) The rate of evaporation increases when the temperature of water
	increases as water's boiling point is 100°c.
Q34)	a) As the water-carrying tubes are present water is transported to
	leaf X to make food.
	b) The roots would not be able to receive the food, so the roots
***	would die.
Q35)	a) Nose, lungs and windpipe.
	b) A person requires more oxygen when running as more systems
	are working together.
	c) Carbon-dioxide
Q36)	a) The number of bubbles produced decreased as the distance
	increase.
	b) There would not be an external source of light which would affect
	the results of the test.
	c) The least amount of light would reach Part B. The plants would
	produce the least amount of oxygen and the fish might die.
Q37)	a) An electrical conductor allows electrical currents to flow through.
	b)
	P,Q,R S,T
	c) i) Z which was an electrical insulator was not letting the electrical
	current flow through, thus no bulbs lights up.

