

Do not use staples, paper clips, highlighters, glue or correction fluid or tape.

There are forty questions in this section. Answer all questions. For each question there are four possible answers, A, B, C and D.

Choose the one you consider correct and record your choice in soft pencil on the separate Answer Sheet.

Read the instructions on the Answer Sheet very carefully.

Each correct answer will score one mark. A mark will not be deducted for a wrong answer.

Any rough working should be done in this booklet.

A copy of the Data Sheet is printed on page 18.

A copy of the Periodic Table is printed on page 19.

The use of an approved scientific calculator is expected, where appropriate.

This document consists of **19** printed pages including the cover page.

Turn over

www.KiasuExamPaper.com

Pasir Ris Secondary School

SCIENCE (PHYSICS, CHEMISTRY) 5076/01 PAPER 1 **Multiple Choice** 12 September 2018 Wednesday 0800 - 0900 Additional Materials: Multiple Choice Answer Sheet

Class

SECONDARY 4 EXPRESS / 5 NORMAL ACADEMIC

PRELIMINARY EXAMINATION 2018

READ THESE INSTRUCTIONS FIRST

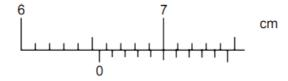
Write in soft pencil.

Name

Register Number

1 hour

1 The diagram shows a vernier scale.



2

What is the reading on the vernier scale?

A 6.50 cm **B** 6.55 cm **C** 7.00 cm **D** 7.05 cm

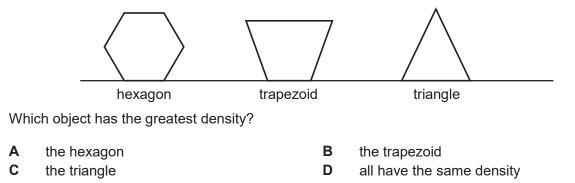
2 A moon rover of mass 15 kg on the Earth is taken to the Moon to collect data. The gravitational field strength on the Earth is 10 N/kg and on the Moon is 1.6 N/kg.



What are the mass and weight of the moon rover on the Moon?

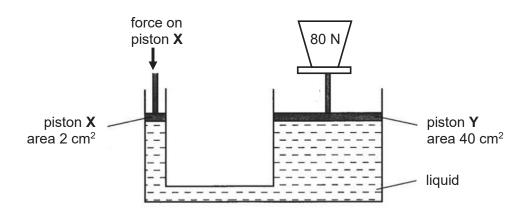
	mass / kg	weight / N
Α	15	24
В	15	150
С	24	15
D	24	150

3 Three objects are cut from the same sheet of metal. They are different in shapes but they all have the same mass.



3

- **4** A measuring cylinder has a mass of 120 g when empty. When 50 cm³ of liquid is added, the total mass of the liquid and the measuring cylinder is 160 g. What is the density of the liquid?
 - **A** 0.80 g/cm³ **B** 1.25 g/cm³ **C** 2.40 g/cm³ **D** 3.20 g/cm³
- 5 A hydraulic system is used to lift a load of 80 N.



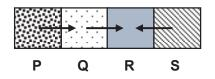
When piston X is pushed down, pressure is applied on the liquid. The same pressure is applied throughout the entire liquid. What is the minimum downward force that needs to be applied at piston X to lift the 80 N load on piston Y?

- **A** 1 N **B** 4 N **C** 80 N **D** 1600 N
- **6** Visible light and radio waves are different types of waves. How may these waves be correctly described?

	visible light	radio waves
Α	longitudinal	longitudinal
В	longitudinal	transverse
С	transverse	longitudinal
D	transverse	transverse

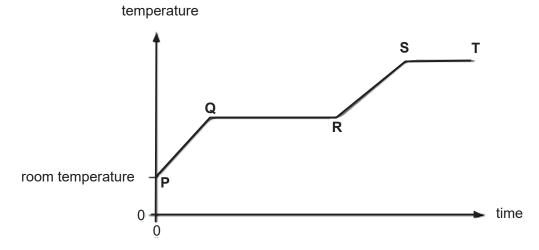
- 7 Which electromagnetic wave travels at the highest speed through a vacuum?
 - A gamma rays
 - B microwaves
 - **C** ultraviolet rays
 - **D** All electromagnetic waves travel at the same speed through a vacuum.

8 Four objects, **P**, **Q**, **R** and **S** are arranged in a line and in contact with each other as shown. The arrows show the directions in which thermal energy travels between the objects.



Which statement about the temperatures of the objects is correct?

- A P is colder than Q and R.
- **B Q** is hotter than **R** but colder than **P**.
- **C R** is the hottest object.
- **D S** and **R** have the same temperature.
- **9** A solid is heated from room temperature. The graph shows how its temperature changes with time as it is heated constantly.



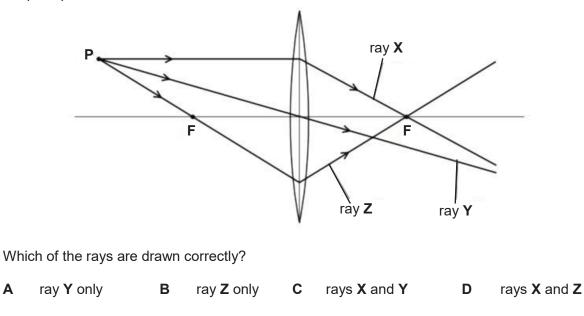
Which section of the graph will the substance be in the liquid state?

Α	PQ	В	QR	С	RS	D	ST
---	----	---	----	---	----	---	----

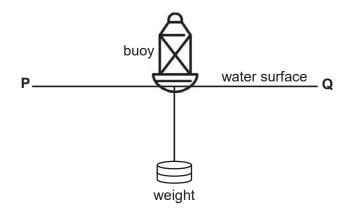
4

10 Megan draws three rays of light from point **P** through a converging lens. Each point labelled **F** is the principal focus of the lens.

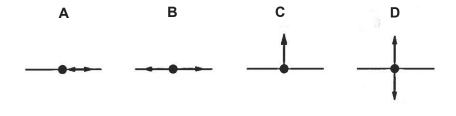
5



11 The diagram shows a buoy floating in water with a weight attached so that the buoy floats upright.



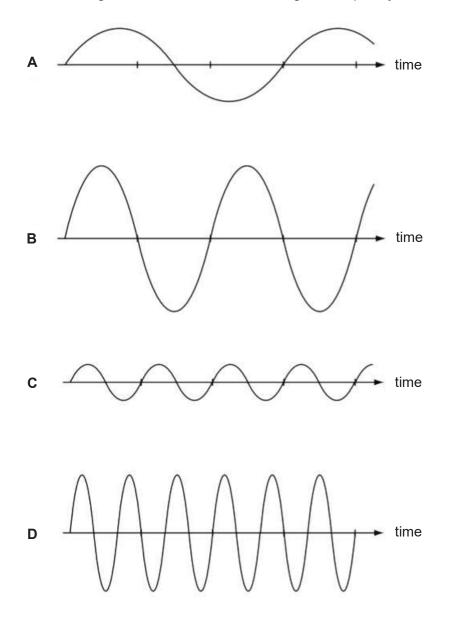
Transverse waves travel across the water from P to Q. Which diagram shows the movement of the buoy as the wave passes?



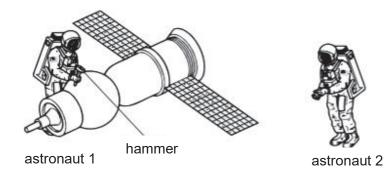
www.KiasuExamPaper.com

12 The diagrams represent the waves produced by four sources of sound. The scales are the same for all the diagrams. Which sound has the highest frequency?

6

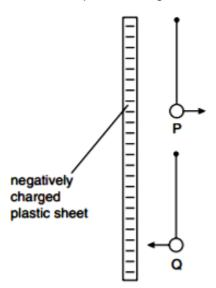


13 Two astronauts are assigned to conduct repair works on a damaged satellite in space. Astronaut 1 uses a hammer to knock out a dent on the satellite. Astronaut 2 is nearby.



Compared with the sound heard if they are working on the Earth, what does astronaut 2 hear?

- A a quieter sound
- **B** a louder sound
- **C** a sound of the same loudness
- **D** no sound at all
- 14 Two very light, charged balls **P** and **Q** are hung, one above the other, from nylon threads. When a negatively charged plastic sheet is placed alongside them, **P** is repelled and **Q** is attracted.

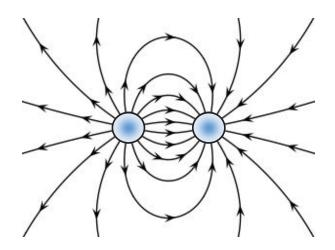


What are the original charges on P and Q?

	charge on P	charge on Q
Α	negative	negative
В	negative	positive
С	positive	negative
D	positive	positive

8

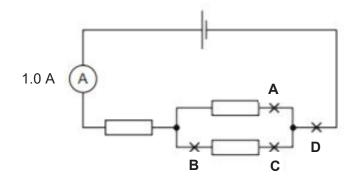
15 The diagram shows the electric field pattern between two isolated point charges.



Which two point charges produce this pattern?

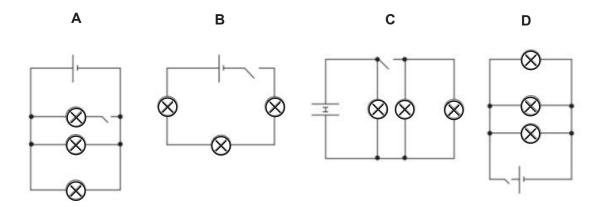


16 The reading of the ammeter in the circuit is 1.0 A. When a second ammeter is connected to the circuit, it also reads 1.0 A.



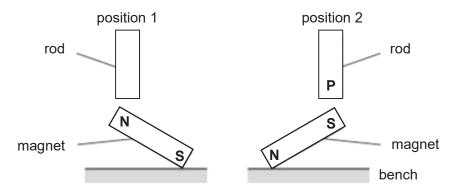
At which point, A, B, C or D is the second ammeter connected?

17 Four students, **A**, **B**, **C** and **D**, are asked to draw a circuit showing three lamps connected in parallel. The circuit also requires a switch that controls all three lamps.



Which student has drawn the circuit correctly?

18 One end of a rod picks up the N-pole of a bar magnet when in position 1. The same end of the rod is then brought to position 2. The rod picks up the S-pole of the bar magnet when in position 2.

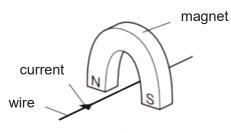


Which material is the rod made from and what is the pole at end **P** of the rod when in position 2?

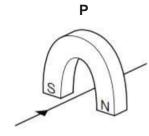
	material	pole at P	
Α	iron	N - pole	
В	iron S - pole		
С	steel	N - pole	
D	steel	S - pole	

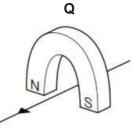
19 A current-carrying wire passes between the poles of a horse-shoe magnet causing a force to act on the wire.

10



Three other arrangements, P, Q and R, of the wire and magnet are set up as shown.





SAN

R

magnet turned around

current direction reversed

current direction reversed and magnet turned around

Which arrangement(s) will produce a force in the same direction as the original arrangement?

Α	P only	В	R only
С	P and Q only	D	P, Q and R

20 The diagram shows a beam of electrons entering a magnetic field.

		-		going in e diagra	
	Х	Х	Х	Х	Х
beam of	Х	Х	Х	Х	Х
electrons	Х	Х	Х	Х	Х
	Х	Х	Х	Х	Х

What is the effect of the magnetic field on the beam of electrons?

- **A** They are deflected into the plane of the diagram.
- **B** They are deflected out of the plane of the diagram.
- **C** They are deflected towards the bottom of the diagram.
- **D** They are deflected towards the top of the diagram.



Pasir Ris Secondary School

Name

Class

Register Number

SECONDARY 4 EXPRESS / 5 NORMAL ACADEMIC

PRELIMINARY EXAMINATION 2018

SCIENCE (PHYSICS, CHEMISTRY)

Paper 2 Physics

Tuesday 0800 - 0915

Additional Materials: Nil

READ THESE INSTRUCTIONS FIRST

Write your name, class and register number on all the work you hand in. You may use a pencil for any diagrams, graphs, tables or rough working. Write in dark blue or black pen. Do not use staples, paper clips, highlighters, glue or correction fluid or tape.

The use of an approved scientific calculator is expected, where appropriate.

You may lose marks if you do not show your working or if you do not use appropriate units.

Section A [45 marks] Answer **all** questions. Write your answers in the spaces provided on the question paper.

Section B [20 marks]

Answer any **two** questions. Write your answers in the spaces provided on the question paper.

The number of marks is given in brackets [] at the end of each question or part question. The total mark for this paper is 65.

For Examiner's Use Section A				
Qn :				
Qn :				
Total	65			

This document consists of **15** printed pages, including the cover page.

[Turn over

5076/02

11 September 2018

1 hour 15 minutes

Section A (45 marks)

Answer **all** questions. Write your answers in the spaces provided.

1 Para-sailing is a leisure sport where a person is attached to a parachute and towed over the sea by a tow-rope. The tow-rope is attached to a motor-boat as shown in Fig. 1.1.

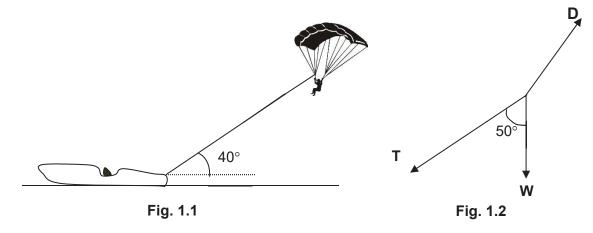


Fig. 1.2 shows the directions of the forces acting on a person who has a weight, **W**, of 800 N. The tension **T** in the tow-rope is 1600 N and **D** is the drag force. The person is being towed horizontally at a constant speed of 8.5 ms⁻¹.

(a) Using a vector diagram and a scale of 1.0 cm to represent 200 N, determine the magnitude and direction of the resultant force of **T** and **W**. [4]

	magnitude :	
	direction :	
(b)	State the magnitude of the drag force D .	[1]
	magnitude of the drag force D :	

2 Fig. 2.1 shows two **horizontal** forces acting on a cyclist and his bicycle as he moves forward.

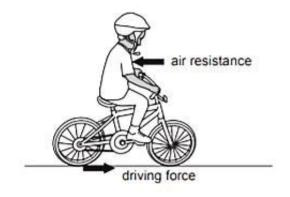


Fig. 2.1

The cyclist produces a driving force that acts on the back wheel. (You may ignore any frictional force acting on the front wheel.)

(a) The cyclist accelerates until a constant speed is reached. State how the size of the air resistance changes, if any, when the cyclist is accelerating. [1]

.....

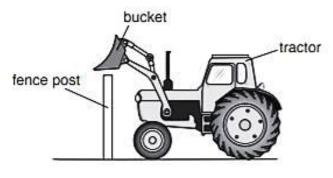
(b) Compare the sizes of the two horizontal forces acting on the cyclist and his bicycle when he is moving at a constant speed.
 [1]

.....

(c) The total mass of the cyclist and his bicycle is 75 kg. When the speed of the bicycle is 4.0 ms⁻¹, the driving force is 30 N and air resistance is 20 N. Calculate the total kinetic energy of the cyclist and his bicycle at this speed.
 [2]

(d) On Fig. 2.1, draw and label three **vertical** forces acting on the bicycle. [2]

3 Fig. 3.1 shows a tractor. The bucket in front of the tractor is used to push the fence post into the ground. The bucket pushes the fence post down with a force of 6500 N. The area of the post in contact with the ground is 100 cm².





(a) Calculate the pressure that the fence post exerts on the ground.

[2]

(b) A farmer cuts the bottom of the post to make it more pointed. He then uses the same force to push the post into the ground.

Explain why he makes the post more pointed.				

4 Fig. 4.1 shows a marathon runner sweating profusely during a race.



Fig. 4.1

At the end of the race, evaporation and convection help to cool the runner.

(a) (i) Describe how evaporation helps the runner to cool down. Use ideas about molecules in your answer. [1]
(ii) Explain how convection currents are set up around the runner at the end of the race. [2]
(b) Fig. 4.2 shows the runner wearing a shiny foil blanket to stop him from cooling down too quickly.



Fig. 4.2

Explain how the shiny foil blanket is able to stop him from cooling down too quickly. [2]

5 Fig. 5.1 shows a ray of light from the tip of the flame of a burning candle incident on a mirror.

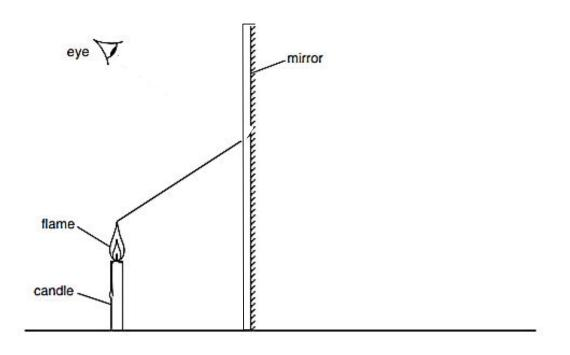
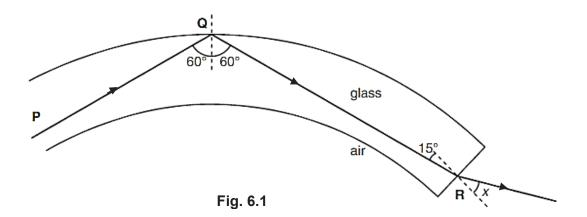


Fig. 5.1

(a)	On Fig. 5.1, mark out the position of the image of the tip of the flame. Label the image I.	[1]
(b)	Complete the ray diagram to show how the eye sees the image of the tip of the flame.	[2]
(c)	The image of the candle produced by the mirror is a <i>virtual image</i> . Explain what is meant by <i>virtual image</i> .	[1]

6 Fig. 6.1 shows a ray of light **PQR** passing along a simple optical fibre to its end at **R**.




(a)	(i)	Explain why the ray PQ does not leave the optical fibre at Q .	[3]
	(ii)	Explain what causes the ray QR to change direction at R .	[2]
(b)	The	refractive index of glass is 1.5. Calculate the angle, <i>x</i> , as shown in Fig. 6.1.	[2]

7 Fig. 7.1 and Fig. 7.2 show a thumbprint and its virtual image as seen through a converging lens respectively.



Fig. 7.1



On Fig. 7.3, sketch a ray diagram to show how the image in Fig. 7.2 is formed by the lens. You may use an arrow to represent the thumbprint. [3]

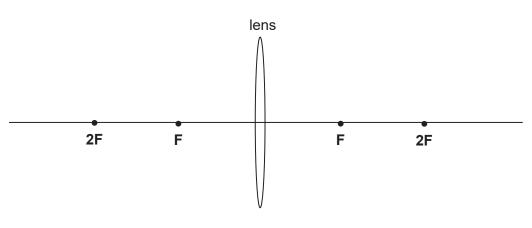


Fig. 7.3

8 Fig. 8.1 shows an electric kettle connected to a 240 V mains supply by a flexible cable. The kettle has a power rating of 2500 W.






Fig. 8.2 shows the maximum current that may be carried safely by wires of various diameters.

wire diameter / mm	maximum current / A
0.50	3
0.75	6
1.00	10
1.25	13
1.50	15

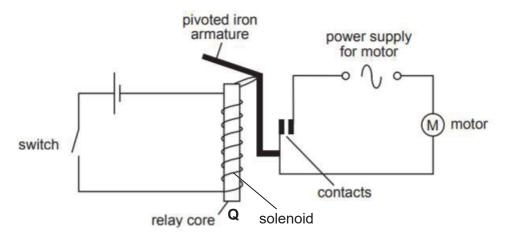


(a) Show that the current in the cable when the kettle is in use is 10.4 A. State clearly any equation that you use. [1]

8

(b) (i) From Fig. 8.2, select the smallest diameter of wire that can be safely used for this kettle. [1]
(ii) Explain why it is dangerous to use a wire thinner than that in (b)(i). [2]
(c) Describe one fault that may occur in the flexible cable that will cause the fuse in the plug to melt. [2]

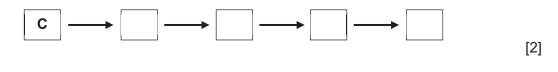
9 Fig. 9.1 shows an electromagnetic relay being used to operate an electric motor.





- (a) Below are sentences that describe stages of the process by which the circuit works.
 - **A** The armature pivots and the contacts close.
 - **B** The relay core is magnetised.
 - **C** The switch is closed and the current flows through the solenoid.
 - **D** A current flows through the motor, making it work.
 - **E** The core attracts the top part of the armature.

Put the sentences so that the stages are in the correct order by filling in the appropriate letters in the boxes below. One box has been filled in as an example.



(b) What is the polarity of the relay core at point **Q** when it is magnetised?

[1]

polarity at point **Q** :

(c) The solenoid in Fig. 9.1 creates a magnetic field as shown in Fig. 9.2.

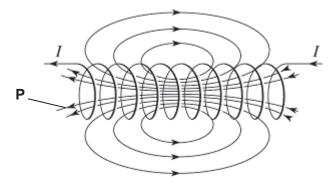


Fig. 9.2

What is the effect on the strength and direction of the magnetic field at point P if a larger current is passed through the solenoid in the opposite direction? [2]	

[1]

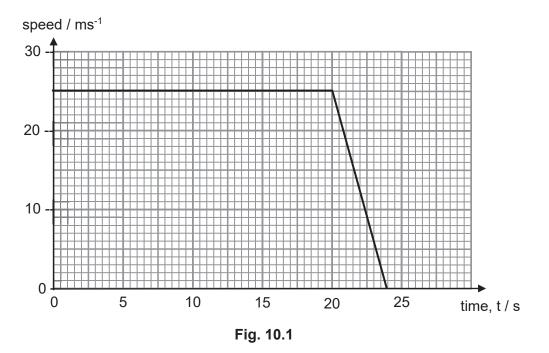
[2]

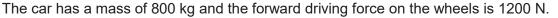
[2]

Section B (20 marks)

Answer any **two** questions. Write your answers in the spaces provided.

10 Fig. 10.1 shows the variation with time of the speed of a car as it travels along a level road. The car brakes when time t = 20 s, and comes to rest when t = 24 s.





- (a) For the first 20 s of the motion shown in Fig. 10.1, calculate
 - (i) the distance travelled,

(ii) the work done by the driving force,

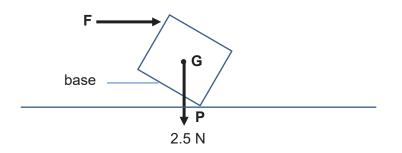
(iii) the power supplied by the driving force.

11

- (b) During braking, the speed of the car decreases uniformly. The engine no longer provides a driving force.
 - (i) Calculate the deceleration of the car between t = 20 s and t = 24 s. [1]

(ii) Calculate the total braking force acting on the car during this period. [2]

- (iii) Explain why the power dissipated in the brakes to slow down the car is greater at the beginning of the braking period than at the end. [2]
- 11 (a) Fig. 11.1 shows an object of weight 2.5 N tilted about point P by a force F. The point G is the centre of gravity of the object.





(i) Explain what is meant by *centre of gravity*.

[1]

.....

(ii) Describe and explain what will happen to the object when force **F** is removed. [2]

.....

(b) The object is then placed on a uniform beam as shown in Fig. 11.2. The beam is pivoted at its centre and balanced by a 1.5 N load suspended from a string.

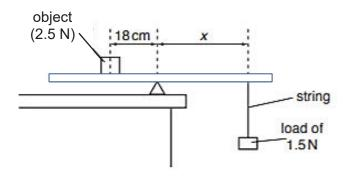


Fig. 11.2

(i) State the principle of moments. [2]
(ii) On Fig. 11.2, indicate and label the centre of gravity, Q, of the beam. [1]
(iii) Explain if the weight of the beam produce any moment about the pivot. [1]
(iv) Calculate the distance x. [2]

- (iv) The pivot is shifted to the edge of the table. Without changing the weight of the object and the load, suggest one possible way to balance the beam again. [1]
- **12** Fig. 12.1 shows a variable resistor **R** connected to a light bulb **Q** and a 10 V battery of negligible resistance. Resistor **R** is adjusted until the voltmeter reading is 2.5 V and the ammeter reading is 0.5 A.

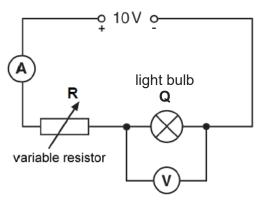


Fig. 12.1

- (a) Calculate
 - (i) the resistance of light bulb **Q**,

(ii) the resistance of variable resistor **R**.

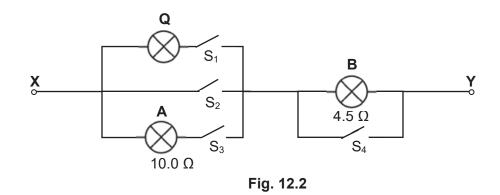
(b) The resistance of the variable resistor **R** is now increased to 30 Ω. Assuming that the resistance of light bulb **Q** remains unchanged, state and explain what happens to the brightness of light bulb **Q**. [2]

.....

[2]

[2]

(c) Light bulb **Q** is then used in a different circuit. It is connected to 2 other light bulbs **A** and **B** as shown in Fig. 12.2.



(i) Calculate the effective resistance between X and Y when S_1 and S_3 are closed. [2]

(ii) Suggest which light bulb(s) will light up when switches S₁, S₃, and S₄ are closed.
 Explain your answer. [2]

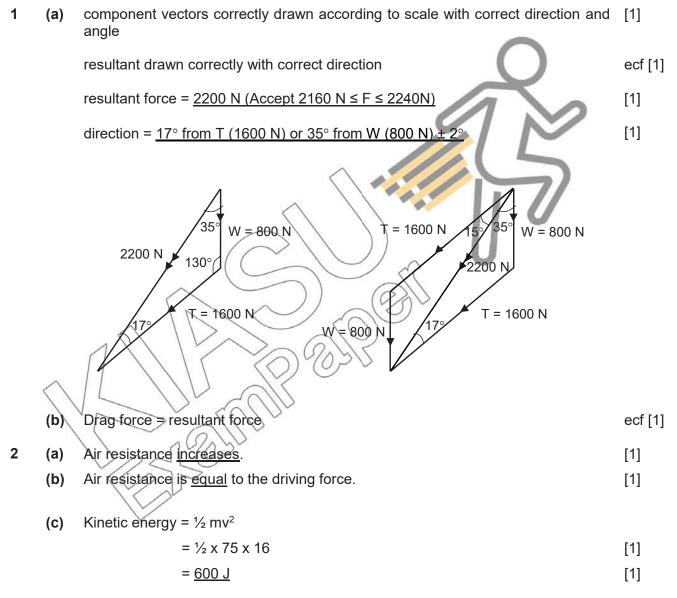
END OF PAPER

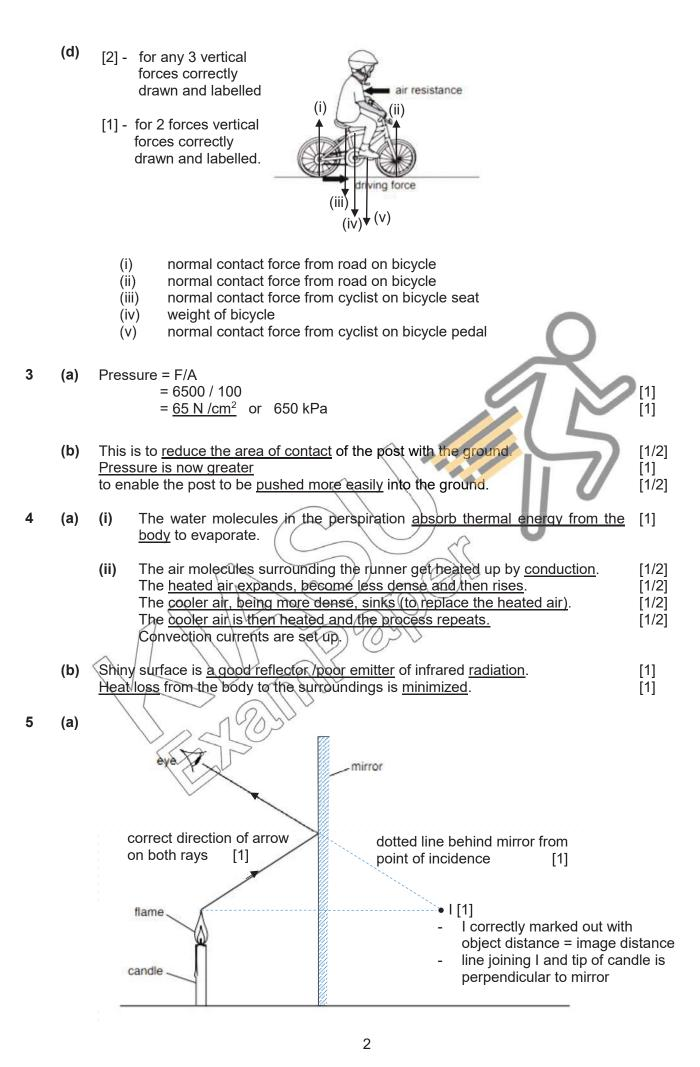
Sec 4E5N SCIENCE (PHYSICS) 5076/2 PRELIMINARY EXAMINATION 2018 Suggested Answers

Paper 1 (Multiple Choice Questions)

Qn	Ans	Q	n Ans
1	В	1	1 D
2	Α	1	2 D
3	D	1	3 D
4	Α	1	4 B
5	В	1	5 B
6	D	1	6 D
7	D	1	7 D
8	В	1	8 A
9	С	1	9 B
10	С	2	0 C

SECTION A [45 marks]





6	 (a) (i) Ray PQ is travelling from a more optically dense medium to an optically leadense medium. It is incident at point Q at an angle greater than the critical angle. Total internal reflection takes place reflecting the ray back into the optic fibre. 				
		(ii)	The ray QR is <u>incident at an angle that is smaller than the critical angle</u> . The ray exits the optical fibre, which is an optically denser medium and changes direction as the <u>speed of light in air is greater</u> .	[1/2] [1/2] [1]	
	(b)	1.5	= $\sin x / \sin 15$ = $\sin x / \sin 15$ = $\sin^{-1} (1.5 x \sin 15)$ = 22.8°	[1] [1]	
7		virtua	nified, upright & al object [1/2] 2F tion of object between	xis	
		optic	cal centre and F - [1] Fig. 7.3 Fig. 7.3 Fig. 7.3		
	*Max	kimum	of [1] only if object is placed beyond E provided the rays are drawn correctly.		
8	(a)		No mark if P = VI is not stated.	[1]	
	(b)	(i)	1.25 mm	[1]	
		(ii)	Thinner wire has a <u>higher resistance</u> . This will cause the wire to <u>overheat</u> and result in an <u>electric fire</u> .	[1] [1/2] [1/2]	
	(c)	the <u>li</u>	aged insulation in the flexible cable can cause ve wire to come into contact with the neutral wire / earth wire resulting in a circuit.	[1] [1/2] [1/2]	
9	(a)		$\mathbf{C} \longrightarrow \mathbf{B} \longrightarrow \mathbf{E} \longrightarrow \mathbf{A} \longrightarrow \mathbf{D}$		

[1/2] for each correctly labelled box

	(b)	polarity at point Q : <u>South</u>		
	(c)		strength of the magnetic field increases. direction of the magnetic field reverses.	[1] [1]
SEC	ΓΙΟΝ	B [20 r	narks]	
10	(a)	(i)	Distance travelled = area under graph = 25×20 = 500 m	[1]
		(ii)	Work done = force x distance = 1200 x 500 = <u>600 000 J</u>	[1] [1]
		(iii)	Power = work done / time = $600\ 000\ /\ 20$ = $30\ 000\ W$	[1] [1]
	(b)	(i)	a = $(v-u) / t$ = $(0 - 25) / 4$ = $- 6.25 \text{ ms}^{-2}$	[1/2]
			Deceleration = 6.25 ms ⁻²	[1/2]
		(ii)	driving force – braking force 0 - braking force - braking force = mass x acceleration braking force = 5000 N	[1] [1]
			Award only 1 mark if student uses braking force = mass x deceleration.	
		(iii)	Speed is higher at the beginning of the braking period so kinetic energy is higher.	[1/2] [1/2]
		$\langle \rangle$	<u>The brakes have to do more work</u> <u>per unit time</u> to slow down the car.	[1/2] [1/2] [1/2]
11	(a)	(i)	Centre of gravity is the point on an object where the (<u>entire) weight of the</u> <u>object appears to act on.</u>	[1]
		(ii)	The object will turn anticlockwise / fall to the left and come to rest on its	[1/2]
			<u>base.</u> Line of action of the weight lies within the base area. The weight produces an anticlockwise moment about P .	[1/2] [1]
	(b)	(i)	nie <u>weigne preddood an</u> <u>antolookmoo mement about P</u> .	[,]
	. /	.,	In the labelled load of	

[1] CG to be labelled above the pivot point on the beam

		(ii)	When an object is in <u>equilibrium</u> , the sum of <u>clockwise moment about a point is equal to the sum of</u> <u>anticlockwise moment</u>	[1/2] [1]
			about the same point.	[1/2]
		(iii)	No, because perpendicular distance from the weight to the pivot is zero.	[1]
		(iii)	Sum of clockwise moment = sum of anticlockwise moment about pivot $1.5 \times x = 2.5 \times 18$ x = 30 cm	[1] [1]
		(iv)	Shift the 2.5 N load closer to the pivot or Shift the 1.5 N further away from the pivot.	[1]
12	(a)	(i)	$R_{Q} = V/I$ = 2.5 / 0.5 = 5Ω	[1] [1]
		(ii)	RR = V/I = (10 - 2.5) / 0.5 = 7.5 / 0.5	[1]
			$= \frac{15\Omega}{15\Omega}$	[1]
	(b)	The	effective resistance of the circuit increases.	[1/2]
	()	The <u>c</u>	current in the circuit decreases	[1/2]
			<u>itial difference</u> across the bulb also <u>decreases</u> . thess of bulb Q decreases.	[1/2] [1/2]
			VALO	[.,_]
	(c)	(i)	Effective resistance in parallel = $(1/5 + 1/10)^{-1}$ = 3.33 Ω ecf from (a)(i)	[1]
			Effective resistance between X and Y = $(3.33 + 4.5)\Omega$ = 7.83 Ω ecf	[1]
	(ii) Bulbs A and Q will light up. Current will <u>flow through the short circuit path</u> below bulb B when switch S ₄ is closed.		[1] [1/2]	
			There is no current flowing through B .	[1/2]